Project Title: Stock analysis and support in quick decisionmaking process for individual investors and institutions

Mohammed Faizur Rahman Id: 012151020

A Project

in

The Department

of

Computer Science and Engineering



Presented in Partial Fulfillment of the Requirements

For the Degree of Master of Science in Computer Science and Engineering

United International University

Dhaka, Bangladesh

June, 2019

© Mohammed Faizur Rahman, 2019

Approval Certificate

This project titled "Stock analysis and support in quick decision-making process for individual investors and institutions" submitted by Mohammed Faizur Rahman, Student ID: 012151020, has been accepted as satisfactory in fulfillment of the requirement for the degree of Master of Science in Computer Science and Engineering on June, 2019.

Board of Examiners	
1.	Supervisor
Dr. Hasan Sarwar	Supervisor
Professor	
Dept. of Computer Science and Engineering,	
United International University	
United City, Madani Avenue, Dhaka-1212	
2.	
	Examiner
Suman Ahmmed	
Assistant Professor	
Dept. of Computer Science and Engineering,	
United International University	
United City, Madani Avenue, Dhaka-1212	
3.	
	Ex-Officio
Dr. Mohammad Nurul Huda	
Professor & Director-MSCSE Program	
Dept. of Computer Science and Engineering,	
United International University	
United City, Madani Avenue, Dhaka-1212	

Declaration

This is to certify that the work entitled "Stock analysis and support in quick decision-making process for individual investors and institutions" is the outcome of the project carried out by me under the supervision of Dr. Hasan Sarwar, Professor, MSCSE, United International University.

Mohammed Faizur Rahman
ID: 012151020

MSCSE Program

Dept. of Computer Science and Engineering, United International University United City, Madani Avenue, Dhaka-1212

In my capacity as supervisor of the candidate's project, I certify that the above statements are true to the best of my knowledge.

Dr. Hasan Sarwar Professor

Dept. of Computer Science and Engineering, United International University United City, Madani Avenue, Dhaka-1212

Abstract

We must think about investors who are investing their money in the capital market and losing money due to wrong decisions and lack of information for proper decision making. Investors can manage his/her investment through the system and can perform analysis of investment and decision making based on fundamental & market data analysis. System should be capable to integrate with Dhaka Stock Exchange (DSE) and collect latest market price and trade data to help the investor for decision making based on current market status.

There are two primary methods used to analyze securities and make investment decisions: fundamental analysis and technical analysis. Fundamental analysis involves analyzing a company's financial statements to determine the fair value of the business, while technical analysis assumes that a security's price already reflects all publicly-available information and instead focuses on the statistical analysis of price movements.

A fundamental analysis is all about getting an understanding of a company, the health of its business and its prospects. It includes reading and analyzing annual reports and financial statements to get an understanding of the company's comparative advantages, competitors and its market environment. Fundamental analysis is built on the idea that the stock market may price a company wrong from time to time. Profits can be made by finding underpriced stocks and waiting for the market to adjust the valuation of the company. By analyzing the financial reports from companies, we will get an understanding of the value of different companies and understand the pricing in the stock market. After analyzing these factor's, we have a better understanding of whether the price of the stock is undervalued or overvalued at the current market price.

Acknowledgement

I would like to express my science gratitude to my project supervisor Dr. Hasan Sarwar,

Professor of MSCSE at United International University for his continuous support. The

door to Professor Sarwar's office was always open whenever I ran into a trouble spot or

had a question about my project. He consistently allowed this project to be my own work

but steered me in the right direction whenever he thought I needed it.

Finally, I must express my very profound gratitude to my parents, whose love and guidance

in with me whatever i pursue. They are the ultimate role models. Most importantly, I wish

to thank my loving and supportive wife, Jesmin Akter and to my two wonderful children

Md. Abu Hanif Rahman and Md. Abu Ahmed Aayan, who provide unending inspiration

and continuous encouragement throughout my years of study and through the process of

completing the project. This accomplishment would not have been possible without them.

Thank You.

Mohammed Faizur Rahman

ID: 012151020

MSCSE Program

Dept. of Computer Science and Engineering,

United International University

United City, Madani Avenue, Dhaka-1212

iv

Table of Contents

1.	1. 1.1 Background and Literature Review	1
2.	2. 2.1 Introduction	2
	2.2 Software Requirement Specification	3
	2.2.1 Scope of The Project	3
	2.2.2 Project Objectives	4
	2.2.3 Functional Requirements	4
	2.2.4 Non-Functional Requirements	4
	2.2.5 Environmental Requirements	4
	2.2.6 User Classes & Characteristics	5
	2.2.7 Business Rules	5
	2.2.8 Use Cases	6
	i. Create Investor Profile	6
	ii. Create Company Information	8
	iii. Maintain Market Data	11
	iv. Manage Portfolio	12
	v. Perform Analysis	13
	2.2.9 Data Structure	14
	i. Investor Profile	14
	2.2.10 System Diagram	15
	i. Data Flow Diagram (DFD)	15
	i. Use-Case Diagram	16
	ii. Class Diagram	17
3.	3. 3.1 System Design	18

	3.1.1 Software Architecture	18
	3.2 Database Tables	19
	3.2.1 Company	19
	3.2.2 Company Instrument	19
	3.2.3 Company Contact Person	20
	3.2.4 Analyst Opinion	20
	3.2.5 Closing Price	20
	3.2.6 Investor Account	21
	3.2.7 News	21
4.	4.1 Methodology	22
5.	5.1 Results	23
	5.1.1 Performance of the Company at a Glance	23
	5.1.2 Market Information- Price & Volume Summary	24
	5.1.3 Shareholders Profile	25
	5. 1.4 Comparative Balance Sheet	26
	5.1.5 Comparative Income Statement	27
	5.1.6 Comparative Cash Flow Statement	28
	5.1.7 Ratio Analysis	29
	5.1.8 Analyst Opinion	31
	5.1.9 Investor Profile	32
	5.1.10 Portfolio Analysis	33
6.	6.1 Conclusion	34
	6.2 Patarancas	35

Chapter 1

1.1 Background and Literature Review

Fundamental analysis of a stock is used to determine the health of a company. It's recommended to do a proper fundamental analysis of the stock before investing if you are planning for long term investment.

Technical analysis is good to find the entry and exit time in a stock for Intraday or short term. However, if you want to find a multi bagger stock to invest, then the fundamental analysis is the best tool that you can utilize.

To get multiple times return, you need to remain invested in a stock for long term. While the technical indicators will show you exit signs on short term downtrends, however you can remain invested in that stock if the company is fundamentally strong.

In such cases, you will be confident that the stock will grow and give good returns in the future. Short-term market fluctuations, external factors or mis-happenings won't affect the fundamentals of the strong company in long term.

Most retail investors do not bother about research and analysis while they take decisions on stock market investment. They also do not do any research or analysis, nor do they study the research reports prepared by specialist researchers belonging to various institutions. This is, because, most investors do not know how to analysis research reports nor are they capable of preparing their own ones. In most cases, they are market-movers. Question may arise as to how they go about with stock market investment. The answer is, most retail investors are day traders; they bother little of stocks' fundamentals. At best, what they do is to follow the price trends or try to use technical analysis even though they did not attend any class on or read about technical analysis. This tool will help them a lot to see the company performance in the market and financial strength of the company.

I have reviewed various application related to stock analysis like BLUMBERG, ZacTrader, Stock Bangladesh & DSE to check benchmark products related to this domain.

Chapter 2

2.1 Introduction

A capital market is a market for securities; both debt and equity, from where the business enterprises and the government can raise long-term funds by selling securities. It is defined as a market in which money is provided for periods longer than a year while money market provides funds for shorter period of one year. The capital market includes:

- ➤ The Stock Market (For equity securities)
- ➤ The Bond Market (For debt securities)

Financial regulators, such as the Bangladesh Financial Services Authority or the Bangladesh Securities and Exchange Commission (SEC), governs the capital markets according to their jurisdictions to ensure that investors are protected against fraud, among other duties.

Capital markets may also be classified as:

- Primary Market
- Secondary Market

In primary markets, new stock or debt issues are sold to investors through underwriting process. While already securities of existing companies are sold and bought among investors or traders, usually on a securities exchange, over-the-counter, or elsewhere.

The goal of the markets is to increase investor confidence by more active participation. The markets require a free flow of information to run smoothly and efficiently and the internet can be used for up-to the minute trade information. The market is also act as a significant source of funds for the business firms.

After the massive surge of 2010-11, share markets of Bangladesh have maintained steady growth over the last few years. This progress has been made possible through the regulatory acts and restructure of stock exchanges. During 2015-2016 period there was various

adjustment in the monetary and fiscal policies which affected the market. Nevertheless, capital market witnessed growth, but the usual pace of growth was hampered due to the slow approach of the institutional and individual investors.

Investor investing their money in the capital market. They received portfolio statement from Brokers or Merchant Banks at the end of the day. Broker/Merchant banks received trade execution file from exchange at 2:30 to 3:00 PM and process through back office system and send report to investor's over email or hand to hand @4 to 8 PM which is time consuming and huge dependency with various stakeholders. Investor cannot analysis of stocks due to lack of information. So, The system will capable to provide all the information in one place and access to real time data from Dhaka Stock Exchange (DSE). Investors or institutions of Capital Market can perform analysis based on fundamental and technical data and make proper decision through the system.

2.2 Software Requirement Specification

2.2.1 Scope of The Project

- > Investor Registration
- ➤ Listed Company Information
- Preserve Company Fundamental Data
- Preserve Market Data from Dhaka Stock Exchange (DSE)
- Portfolio Data Access from Broker System
- ➤ Fundamental Analysis
- ➤ Technical Analysis
- Portfolio Analysis

2.2.2 Project Objectives

- ➤ To minimize investment risk and maximize profit
- > To make decision based on various analysis
- To see real time market update & quick decision making
- > To access from anywhere any place
- ➤ To enable solution for all (individual investors/institutions/brokers/merchant banks/asset management company)

2.2.3 Functional Requirements

- > There will be an investors registration system.
- Company basic information, Fundamental information will be captured through the system
- System able to capture market data/company daily price data from DSE web site
- ➤ Investor can analysis based on his holding stock or preference
- ➤ Investor can see the performance of company in the market

2.2.4 Non-Functional Requirements

- > The application will run on common browsers.
- ➤ The application will run on 24*7 in cloud or on premises server and accessible from any time any place

2.2.5 Environmental Requirements

- ➤ OS: Need windows server 2012 or Higher
- ➤ IIS: IIS 7 or Higher
- ➤ DB: SQL Server 2012 of Higher

2.2.6 User Classes & Characteristics

User Classes	Characteristic	Use Cases
Admin	System admin capable to create and maintain investor information, Company information, Market data	Maintain Investor Information (UC-01)
	& fundamental data processing.	2. Maintain listed company information (UC-02)
		3. Maintain company fundamental & Market data (UC-03)
General Investor's	General investors can perform analysis based on fundamental data and market data and make decision.	4. Manage Portfolio (UC-04)
		5. Perform data analysis (UC-05)
Corporate Investor's/Institute	Corporate investors can perform analysis based on fundamental data and market data and make decision.	6. Manage Portfolio (UC0-4)
		7. Perform data analysis (UC-05)

2.2.7 Business Rules

ID No.	Rule Name	Description	Type of Rule	Static / Dynamic	Source
BREQ- 01	Investor Portfolio & Analysis	Investor can perform analysis based on his/her holding stock and current market process. One person can maintain multiple portfolio, but analysis will be based on investor code.	Facts	Dynamic	Market Practice

BREQ-	Fundamenta	Fundamental information	Facts	Static	DSE
02	1	will be preserve based on			
	information	yearly/half yearly/quarterly			
	& Data	performance of the			
	Source	company and published			
		report of the company. Data			
		will be collected from			
		various sources like DSE,			
		Published reports and web			
		sites.			
BREQ-	Captured	DSE not yet implemented	Facts	Dynamic	DSE
03	Market Data	any API to collect real time			
		market data. So, There will			
		be service to collect data			
		from DSE web site every 2			
		minutes interval.			
BREQ-	Portfolio	System will be integrated	Dynamic	Dynamic	Corporate
04	Managemen	with broker system and			
	t	collect portfolio data for			
		analysis with market data &			
		fundamental performance			
BREQ-	Data	System must be capable to	Dynamic	Dynamic	Corporate
05	Comparison	compare one company to			
		another company based on			
		their performance in the			
		market and fundamental			
		achievements			
	1	L	1		L

2.2.8 Use Cases

i. Create Investor Profile

Use Case ID:	UC-01
Priority:	High
Use Case Title:	Create Investor Profile
Author:	Faizur
Source:	BREQ-01
Creation Date:	01/06/2018
Primary Actor:	Admin of the system is the primary actor to setup investor information
Secondary Actor(s):	Front desk executive may perform the role as a secondary actor in absence of admin.

Frequency of	Investor information and maintenance is the day to day work to
Execution:	serve investors.
Scalability:	Multiple users of concurrent access probability is moderate.
Stakeholders and	This is the first step to register as a investor. Then investor can
Interests:	perform various analysis through the system.
Brief Description:	User provide following information to the system like Investor code, BO Code, Name, Opening date, Phone, Gender, Email, client type, Address. User able to see preserved information
D G 111	from list view and able to modify investor's information.
Pre-Conditions:	User have to login into the system and he has the authority to access the user interface
Basic flow of events:	
	User select investor information user interface from the menu
	2. User input the Investor code, BO Code, Name, Opening date, Phone, Gender, Email, client type, Address (Ref BREQ-01 DS01).
	 User asks the system to preserve detail information. After checking user input validation, system preserves data and display a confirmation message. In case of invalid value, system display exception message to user.
	4. After completing investor profile, User may leave investor profile user interface.5. User asks the system to display the specific investor profile (if any exists) option. System display investor
	profile.
Alternative Flows:	Setup Multiple Investor Information (After Step 3): 1. To setup multiple investor profile, users need to return at step 2.
	Modification of investor information (After Step 1):
	 User search the investor from the list option. System display list of investor's and user modify necessary change. User asks the system to preserve the modified information into the system. The system preserves the necessary changes to the system
Post-Conditions:	Investor information should be captured into the system.

Business Rule(s):	Ref. BREQ-01
Exception:	1.1 Investor Code inputted (blank) then system display exception message to user and system will not allow preserving incomplete data into the system. 1.2 BO ID inputted (blank) then system display exception message to user and system will not allow preserving incomplete data into the system. 1.3 Name inputted (blank) then system display exception message to user and system will not allow preserving incomplete data into the system. 1.4 Investor code must be unique, otherwise system will not allow to preserve the data 1.5 System has to validate input data according to the data structure (BREQ-01-DS-01).
Remarks:	System provide message for successful saved or failure

ii. Create Company Information

Use Case ID:	UC-02
Priority:	High
Use Case Title:	Create Company Information
Author:	Faizur
Source:	BREQ-02
Creation Date:	01/06/2018
Primary Actor:	Admin of the system is the primary actor to setup company
	information
Secondary Actor(s):	Front desk executive may perform the role as a secondary actor
	in absence of admin.
Frequency of	Company information is the initial setup of existing company
Execution:	and maintenance is the day to day work to modify/update and
	create new company information.
Scalability:	Multiple users of concurrent access probability is very low.
Stakeholders and	This is the main source of capture listed company information,
Interests:	preserve company fundamentals information and analysis based
	on company performance
Brief Description:	User provide following information to the system.
	Basic Information:

	Company Name, ISIN, Group of Company, Sector, Corporate Address, Factory address, Fax, Telephone, web sites, Share holding structure & Contact profile Instrument Information: Short Name, Group, Fiscal year, Instrument type, market lot, no. of securities, Face value, Offer price, status, Listed date Company fundamental information: • Financial balance sheet data • Financial cash flow data • Financial income statement data
Pre-Conditions:	 User have to login into the system and he has the authority to access the user interface Group of company information is required Designation profile is required
Basic flow of events:	 User select Company information user interface from the menu User inputted company basic information Company Name, ISIN, Group of Company, Sector, Corporate Address, Factory address, Fax, Telephone, web sites, Share holding structure & Contact profile User inputted Instrument Information Short Name, Group, Fiscal year, Instrument type, market lot, no. of securities, Face value, Offer price, status, Listed date Company fundamental information: Financial balance sheet data Financial cash flow data Financial income statement data User asks the system to preserve detail information. After checking user input validation, system preserves data and display a confirmation message.
Alternative Flows:	Setup Multiple company Information (After Step 5):

	 To capture multiple company profile, users need to return at step 2. Modification of existing company information (After Step 1): User search the company name from the list option. System display the list of company's and user modify necessary change. User asks the system to preserve the modified information into the system. The system preserve the necessary changes to the system
Post-Conditions:	Company information should be captured into the system.
Business Rule(s):	Ref. BREQ-02
Exception:	 1.1 Company name inputted (blank) then system display exception message to user and system will not allow preserving incomplete data into the system. 1.2 ISIN inputted (blank) then system display exception message to user and system will not allow preserving incomplete data into the system. 1.3 Short Name inputted (blank) then system display exception message to user and system will not allow preserving incomplete data into the system. 1.4 Short Name inputted (blank) then system display exception message to user and system will not allow preserving incomplete data into the system. 1.5 Group, fiscal year, Instrument type, Security market, market lot, No. of securities, Face value & listed date inputted (blank) then system display exception message to user and system will not allow preserving incomplete data into the system. 1.6 System has to validate input data according to the data structure.
Remarks:	System provide message for successful saved or failure

iii. Maintain Market Data

Use Case ID:	UC-03
Priority:	High
Use Case Title:	Maintain Market Data
Author:	Faizur
Source:	BREQ-03
Creation Date:	01/06/2018
Primary Actor:	Admin of the system is the primary actor to setup investor
	information
Secondary Actor(s):	Front desk executive may perform the role as a secondary actor
	in absence of admin.
Frequency of	There will be a backend service for collecting data from market
Execution:	every 2 minutes interval when trading performed.
Scalability:	Multiple users of concurrent access probability is low.
Stakeholders and	All are the stakeholders of the service like Investors,
Interests:	Institutions & Users. This is very vital information for intraday
	analysis.
Brief Description:	System must be capable to collect market data from DSE web
	site and preserve in the system every 2 minutes interval when
	trading is performed.
Pre-Conditions:	
	1. Web site of DSE should be up and running otherwise
	trading data collection is impossible.
	2. Company information should be in the system
Basic flow of events:	
	1. User configure the service from the system
	2. System collect company wise data every 2 minutes
	interval
	3. After checking & validation system preserve the data
	In case of invalid value, system display
	exception message to user.
	4. User may use data for intra-day analysis
Alternative Flows:	
	There is no alternative flow
Post-Conditions:	Company Intra-day market data should be captured into the
	system.
Business Rule(s):	Ref. BREQ-03
Exception:	System has to validate input data according to the data
	structure.
D 1	NT/A
Remarks:	N/A

iv. Manage Portfolio

Use Case ID:	UC-04
Priority:	High
Use Case Title:	Manage Portfolio
Author:	Faizur
Source:	BREQ-04
Creation Date:	10/06/2018
Primary Actor:	Admin of the system is the primary actor for various type of analysis
Secondary Actor(s):	System will act as an actor to collect data from broker system through DB Service/Link Server
Frequency of Execution:	There will be hit in every seconds and concurrency is very high
Scalability:	Multiple users of concurrent access probability is very high.
Stakeholders and	All are the stakeholders of the service like Investors,
Interests:	Institutions & Users.
Brief Description:	System must be capable to collect specific portfolio data from broker system based on investors request.
Pre-Conditions:	 Company information should be in the system Company Fundamental data should be in the system Market data should be in the system Portfolio information should be in the broker system Proper data connectivity required with broker DB
Basic flow of events:	 User select investor information user interface from the menu User request to the system for portfolio data System collect data from broker system
Alternative Flows:	Collect data from broker at the end of the day.
Post-Conditions:	System display data through user interface
Business Rule(s):	Ref. BREQ-04
Exception:	Proper data connectivity required with broker system otherwise system can't collect data from broker end.
Remarks:	N/A

v. Perform Analysis

Priority: High Use Case Title: Perform Analysis	Use Case ID:	UC-05
Use Case Title:		
Author: BREQ-05 Creation Date: 10/06/2018 Primary Actor: Investor of the system is the primary actor for various type of analysis Secondary Actor(s): Institutes/Broker/Merchant Banks may perform compressive analysis. Frequency of Execution: Scalability: Multiple users of concurrent access probability is very high. Stakeholders and Interests: Institutions & Users. Brief Description: Investor may perform analysis based on his holding shares. Also see the market & fundamental performance of any company. He/She can compare performance one company to another company Pre-Conditions: 1. Company information should be in the system 3. Market data should be in the system 4. Portfolio information should be in the system 5. Proper data connectivity required with broker DB Basic flow of events: 1. Investor select his/her portfolio 2. Investor can see the market performance of the specific company 3. Investor can see the general information, Company financial information, News of specific company and analyst opnion 4. Investor can compare one company performance with another company 5. Investor can decide what to do next? Alternative Flows: Investor can perform analysis in various ways with the support of historical information Post-Conditions: Based on analysis investor capable to make better decision. Business Rule(s): Ref. BREQ-05 Exception: N/A		
Source: BREQ-05 10/06/2018 Investor of the system is the primary actor for various type of analysis Institutes/Broker/Merchant Banks may perform compressive analysis.		
Creation Date: 10/06/2018 Investor of the system is the primary actor for various type of analysis Investor of the system is the primary actor for various type of analysis		
Primary Actor: Investor of the system is the primary actor for various type of analysis Secondary Actor(s): Institutes/Broker/Merchant Banks may perform compressive analysis. Frequency of Execution: Scalability: Multiple users of concurrent access probability is very high. Stakeholders and Interests: Brief Description: Investor may perform analysis based on his holding shares. Also see the market & fundamental performance of any company. He/She can compare performance one company to another company Pre-Conditions: 1. Company information should be in the system 2. Company Fundamental data should be in the system 3. Market data should be in the system 4. Portfolio information should be in the system 5. Proper data connectivity required with broker DB Basic flow of events: 1. Investor select his/her portfolio 2. Investor can see the market performance of the specific company 3. Investor can see the general information, Company financial information, News of specific company and analyst opnion 4. Investor can compare one company performance with another company 5. Investor can decide what to do next? Alternative Flows: Investor can perform analysis in various ways with the support of historical information Post-Conditions: Based on analysis investor capable to make better decision. Ref. BREQ-05 N/A		
analysis. Frequency of Execution: Scalability: Multiple users of concurrent access probability is very high. Stakeholders and Interests: Institutions & Users. Brief Description: Investor may perform analysis based on his holding shares. Also see the market & fundamental performance of any company. He/She can compare performance one company to another company Pre-Conditions: 1. Company information should be in the system 2. Company Fundamental data should be in the system 3. Market data should be in the system 4. Portfolio information should be in the system 5. Proper data connectivity required with broker DB Basic flow of events: 1. Investor select his/her portfolio 2. Investor can see the market performance of the specific company 3. Investor can see the general information, Company financial information, News of specific company and analyst opnion 4. Investor can compare one company performance with another company 5. Investor can decide what to do next? Alternative Flows: Investor can decide what to do next? Alternative Flows: Investor can perform analysis in various ways with the support of historical information Post-Conditions: Based on analysis investor capable to make better decision. Business Rule(s): Ref. BREQ-05 Exception: N/A		Investor of the system is the primary actor for various type of
Execution: Scalability: Multiple users of concurrent access probability is very high. All are the stakeholders of the service like Investors, Institutions & Users. Brief Description: Investor may perform analysis based on his holding shares. Also see the market & fundamental performance of any company. He/She can compare performance one company to another company Pre-Conditions: 1. Company information should be in the system 2. Company Fundamental data should be in the system 3. Market data should be in the system 4. Portfolio information should be in the system 5. Proper data connectivity required with broker DB Basic flow of events: 1. Investor select his/her portfolio 2. Investor can see the market performance of the specific company 3. Investor can see the general information, Company financial information, News of specific company and analyst opnion 4. Investor can compare one company performance with another company 5. Investor can decide what to do next? Alternative Flows: Alternative Flows: Investor can perform analysis in various ways with the support of historical information Post-Conditions: Based on analysis investor capable to make better decision. Ref. BREQ-05 Exception: N/A	Secondary Actor(s):	· · · · · · · · · · · · · · · · · · ·
Stakeholders and Interests: Brief Description: Brief Description: Investor may perform analysis based on his holding shares. Also see the market & fundamental performance of any company. He/She can compare performance one company to another company Pre-Conditions: 1. Company information should be in the system 2. Company Fundamental data should be in the system 3. Market data should be in the system 4. Portfolio information should be in the system 5. Proper data connectivity required with broker DB Basic flow of events: 1. Investor select his/her portfolio 2. Investor can see the market performance of the specific company 3. Investor can see the general information, Company financial information, News of specific company and analyst opnion 4. Investor can compare one company performance with another company 5. Investor can decide what to do next? Alternative Flows: Investor can perform analysis in various ways with the support of historical information Post-Conditions: Based on analysis investor capable to make better decision. Ref. BREQ-05 Exception: N/A		There will be hit in every seconds and concurrency is very high
Interests: Brief Description: Brief Description: Investor may perform analysis based on his holding shares. Also see the market & fundamental performance of any company. He/She can compare performance one company to another company Pre-Conditions: 1. Company information should be in the system 2. Company Fundamental data should be in the system 3. Market data should be in the system 4. Portfolio information should be in the system 5. Proper data connectivity required with broker DB Basic flow of events: 1. Investor select his/her portfolio 2. Investor can see the market performance of the specific company 3. Investor can see the general information, Company financial information, News of specific company and analyst opnion 4. Investor can compare one company performance with another company 5. Investor can decide what to do next? Alternative Flows: Investor can perform analysis in various ways with the support of historical information Post-Conditions: Based on analysis investor capable to make better decision. Business Rule(s): Ref. BREQ-05 Exception:	Scalability:	Multiple users of concurrent access probability is very high.
Brief Description: Investor may perform analysis based on his holding shares. Also see the market & fundamental performance of any company. He/She can compare performance one company to another company Pre-Conditions: 1. Company information should be in the system 2. Company Fundamental data should be in the system 3. Market data should be in the system 4. Portfolio information should be in the system 5. Proper data connectivity required with broker DB Basic flow of events: 1. Investor select his/her portfolio 2. Investor can see the market performance of the specific company 3. Investor can see the general information, Company financial information, News of specific company and analyst opnion 4. Investor can compare one company performance with another company 5. Investor can decide what to do next? Alternative Flows: Investor can perform analysis in various ways with the support of historical information Post-Conditions: Based on analysis investor capable to make better decision. Ref. BREQ-05 Exception: N/A	Stakeholders and	,
Also see the market & fundamental performance of any company. He/She can compare performance one company to another company Pre-Conditions: 1. Company information should be in the system 2. Company Fundamental data should be in the system 3. Market data should be in the system 4. Portfolio information should be in the system 5. Proper data connectivity required with broker DB Basic flow of events: 1. Investor select his/her portfolio 2. Investor can see the market performance of the specific company 3. Investor can see the general information, Company financial information, News of specific company and analyst opnion 4. Investor can compare one company performance with another company 5. Investor can decide what to do next? Alternative Flows: Investor can perform analysis in various ways with the support of historical information Post-Conditions: Based on analysis investor capable to make better decision. Business Rule(s): Ref. BREQ-05 Exception:		
company. He/She can compare performance one company to another company Pre-Conditions: 1. Company information should be in the system 2. Company Fundamental data should be in the system 3. Market data should be in the system 4. Portfolio information should be in the system 5. Proper data connectivity required with broker DB Basic flow of events: 1. Investor select his/her portfolio 2. Investor can see the market performance of the specific company 3. Investor can see the general information, Company financial information, News of specific company and analyst opnion 4. Investor can compare one company performance with another company 5. Investor can decide what to do next? Alternative Flows: Investor can perform analysis in various ways with the support of historical information Post-Conditions: Based on analysis investor capable to make better decision. Ref. BREQ-05 Exception: N/A	Brief Description:	l
Alternative Flows: another company 1. Company information should be in the system 2. Company Fundamental data should be in the system 3. Market data should be in the system 4. Portfolio information should be in the system 5. Proper data connectivity required with broker DB 1. Investor select his/her portfolio 2. Investor can see the market performance of the specific company 3. Investor can see the general information, Company financial information, News of specific company and analyst opnion 4. Investor can compare one company performance with another company 5. Investor can decide what to do next? Alternative Flows: Investor can perform analysis in various ways with the support of historical information Post-Conditions: Based on analysis investor capable to make better decision. Business Rule(s): Ref. BREQ-05 N/A		· · · · · · · · · · · · · · · · · · ·
Pre-Conditions: 1. Company information should be in the system 2. Company Fundamental data should be in the system 3. Market data should be in the system 4. Portfolio information should be in the system 5. Proper data connectivity required with broker DB Basic flow of events: 1. Investor select his/her portfolio 2. Investor can see the market performance of the specific company 3. Investor can see the general information, Company financial information, News of specific company and analyst opnion 4. Investor can compare one company performance with another company 5. Investor can decide what to do next? Alternative Flows: Investor can perform analysis in various ways with the support of historical information Post-Conditions: Based on analysis investor capable to make better decision. Business Rule(s): Ref. BREQ-05 N/A		
2. Company Fundamental data should be in the system 3. Market data should be in the system 4. Portfolio information should be in the system 5. Proper data connectivity required with broker DB Basic flow of events: 1. Investor select his/her portfolio 2. Investor can see the market performance of the specific company 3. Investor can see the general information, Company financial information, News of specific company and analyst opnion 4. Investor can compare one company performance with another company 5. Investor can decide what to do next? Alternative Flows: Investor can perform analysis in various ways with the support of historical information Post-Conditions: Based on analysis investor capable to make better decision. Business Rule(s): Ref. BREQ-05 Exception:	D G 11:1	†
2. Investor can see the market performance of the specific company 3. Investor can see the general information, Company financial information, News of specific company and analyst opnion 4. Investor can compare one company performance with another company 5. Investor can decide what to do next? Alternative Flows: Investor can perform analysis in various ways with the support of historical information Post-Conditions: Based on analysis investor capable to make better decision. Business Rule(s): Ref. BREQ-05 Exception: N/A	Pre-Conditions:	2. Company Fundamental data should be in the system3. Market data should be in the system4. Portfolio information should be in the system
2. Investor can see the market performance of the specific company 3. Investor can see the general information, Company financial information, News of specific company and analyst opnion 4. Investor can compare one company performance with another company 5. Investor can decide what to do next? Alternative Flows: Investor can perform analysis in various ways with the support of historical information Post-Conditions: Based on analysis investor capable to make better decision. Business Rule(s): Ref. BREQ-05 Exception: N/A	Pasia flow of avants:	1. Investor select his/her portfelie
company 3. Investor can see the general information, Company financial information, News of specific company and analyst opnion 4. Investor can compare one company performance with another company 5. Investor can decide what to do next? Alternative Flows: Investor can perform analysis in various ways with the support of historical information Post-Conditions: Based on analysis investor capable to make better decision. Business Rule(s): Ref. BREQ-05 Exception: N/A	Dasic flow of events.	<u> </u>
3. Investor can see the general information, Company financial information, News of specific company and analyst opnion 4. Investor can compare one company performance with another company 5. Investor can decide what to do next? Alternative Flows: Investor can perform analysis in various ways with the support of historical information Post-Conditions: Based on analysis investor capable to make better decision. Business Rule(s): Ref. BREQ-05 Exception: N/A		1
information, News of specific company and analyst opnion 4. Investor can compare one company performance with another company 5. Investor can decide what to do next? Alternative Flows: Investor can perform analysis in various ways with the support of historical information Post-Conditions: Based on analysis investor capable to make better decision. Business Rule(s): Ref. BREQ-05 Exception: N/A		1
4. Investor can compare one company performance with another company 5. Investor can decide what to do next? Alternative Flows: Investor can perform analysis in various ways with the support of historical information Post-Conditions: Based on analysis investor capable to make better decision. Business Rule(s): Ref. BREQ-05 Exception: N/A		1
another company 5. Investor can decide what to do next? Alternative Flows: Investor can perform analysis in various ways with the support of historical information Post-Conditions: Based on analysis investor capable to make better decision. Business Rule(s): Ref. BREQ-05 Exception: N/A		
Alternative Flows: Investor can perform analysis in various ways with the support of historical information Post-Conditions: Business Rule(s): Ref. BREQ-05 Exception: N/A		1 1 1
of historical information Post-Conditions: Based on analysis investor capable to make better decision. Business Rule(s): Ref. BREQ-05 Exception: N/A		5. Investor can decide what to do next?
Post-Conditions: Based on analysis investor capable to make better decision. Business Rule(s): Ref. BREQ-05 Exception: N/A	Alternative Flows:	1
Business Rule(s): Ref. BREQ-05 Exception: N/A	Post-Conditions:	
Exception: N/A	Business Rule(s):	
Domouliou N/A	` '	
Kemarks. N/A	Remarks:	N/A

2.2.9 Data Structure

i. Investor Profile

ID		Enti	ty Name				Refere	ence		
BRE	Investor Profile		Use Case			Functionality				
Q01- DS- 01						UC-01		Capture	and maintain i	investor
	Definition	Data Type	Length	Default Value	Mandatory	Case Sensitive	Allow Special Characters	Value Range (-/+)	Auto Increment	Sample Data
Investo r Code	User defined Investor code	Varch ar (10)	10 Charact ers	N/A	Yes	No	No	N/A	No	A12345
BO Code	BO id of investors	Nume ric (16,0)	16 Charact ers	N/A	Yes	No	No	Max 16 digits	No	120000 000000 0034
Name	Name of investor	Varch ar(10 0)	100 Charact ers	N/A	Yes	No	N/A	N/A	No	Md. Faizur Rahma n
Openin g Date	Account opening date	Dateti me	10 Charact ers	Current Date	Yes	No	No	N/A	No	12/12/2 018
Phone	Phone number/M obile number of investor	Varch ar(20)	20 Charact ers	N/A	No	No	Yes	N/A	No	+88017 841018 57
Gender	Gender	Varch ar(10)	10 Charact ers	N/A	Yes	No	No	N/A	No	Female/ Male
Email	Email address	Varch ar(50)	50 Charact ers	N/A	No	No	Yes	N/A	No	abcdd @gmail .com
Client Type	Type of client	Varch ar (50)	50 Charact ers	N/A	No	No	No	N/A	No	Corpora te
Addres s	Address of the client	Varch ar (100)	100 Charact ers	N/A	No	No	No	N/A	No	100, Naya Paltan, 5 th Floor, Dhaka- 1000.

2.2.10 System Diagram

i. Data Flow Diagram (DFD)

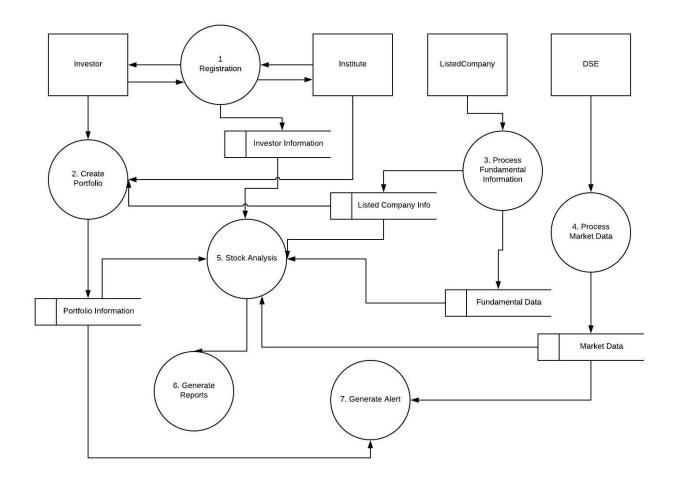


Figure-1: Data Flow Diagram of the System

i. Use-Case Diagram

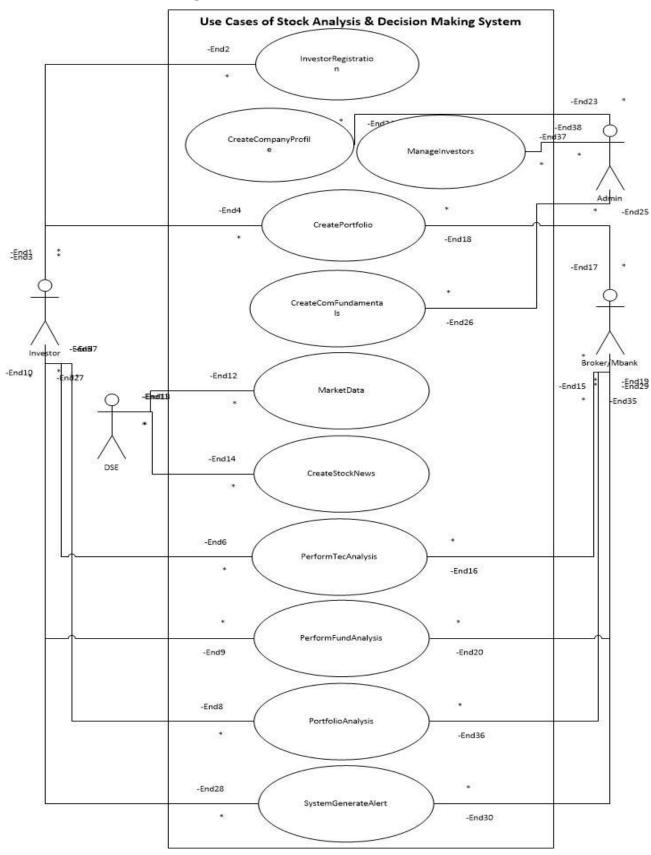


Figure-2: Use Case Diagram of the System

ii. Class Diagram

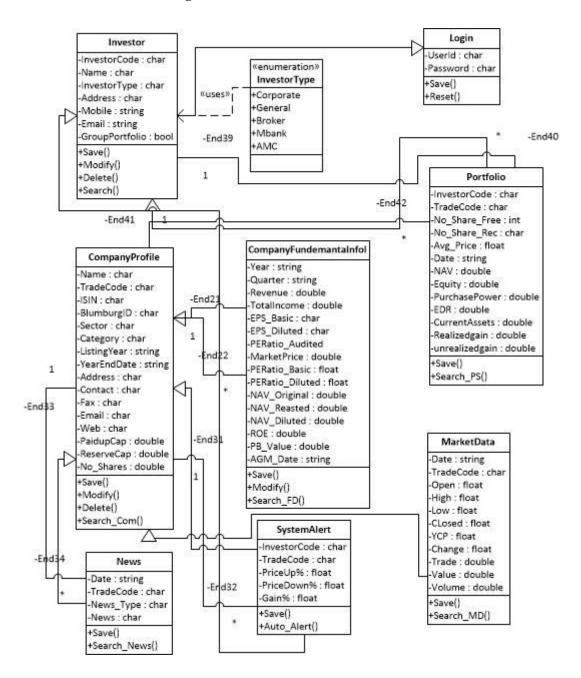


Figure-3: Class Diagram of the System

Chapter 3

3.1 System Design

3.1.1 Software Architecture

The system will support n-Tier logical architecture which can be mapped to n-Tier physical architecture.

The logical tiers are:

- 1. Presentation Layer
- 2. Business Layer
- 3. Data Access Layer
- 4. Database Layer

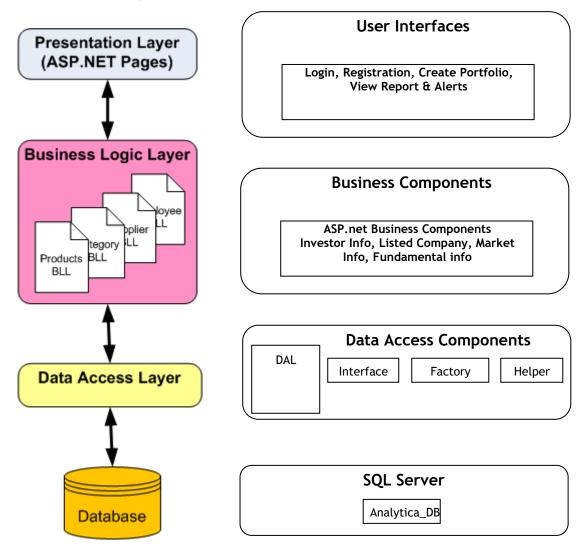


Figure-4: System Architecture

3.2 Database Tables

3.2.1 Company

		Null/Not
Field Name	Data Type	Null
company_id	Smallint	Not Null
company_f_name	varchar(100)	Not Null
Isin	varchar(12)	Not Null
goc_id	Smallint	Null
sector_id	Smallint	Not Null
Country	varchar(50)	Not Null
corporate_address	varchar(500)	Null
factory_address	varchar(500)	Null
Fax	varchar(20)	Null
Telephone	varchar(20)	Null
Web	varchar(100)	Null
com_desc	nvarchar(MAX)	Null
govt_per	numeric(5, 2)	Not Null
inst_per	numeric(5, 2)	Not Null
foreign_per	numeric(5, 2)	Not Null
public_per	numeric(5, 2)	Not Null
sponsor_per	numeric(5, 2)	Not Null

3.2.2 Company Instrument

		Null/Not
Field Name	Data Type	Null
instrument_id	Smallint	Not Null
instrument_s_name	varchar(20)	Not Null
company_id	Smallint	Not Null
group_id	Smallint	Not Null
market_lot	numeric(4, 0)	Not Null
Qty	numeric(15, 0)	Not Null
market_price	numeric(15, 4)	Not Null
Rank	numeric(4, 0)	Not Null
listed_dt	Datetime	Not Null
electronic_dt	datetime	Not Null
active_st	numeric(1, 0)	Not Null
face_value	numeric(5, 0)	Null
Premium	numeric(15, 4)	Null

Discount	numeric(15, 4)	Null
instrument_type_id	smallint	Not Null
security_market_id	smallint	Not Null
fiscal_year	varchar(10)	Null
total_scale_point	numeric(7, 4)	Null

3.2.3 Company Contact Person

		Null/Not
Field Name	Data Type	Null
contact_person_id	Smallint	Not Null
company_id	Smallint	Not Null
contact_person_name	varchar(100)	Not Null
contact_person_designation	Smallint	Not Null
IsDirectors	Bit	Not Null

3.2.4 Analyst Opinion

		Null/Not
Field Name	Data Type	Null
opinion_id	numeric(18, 0)	Not Null
instrument_id	Smallint	Not Null
about_company	nvarchar(MAX)	Not Null
current_thought	nvarchar(MAX)	Not Null
Catalyst	nvarchar(MAX)	Not Null
opinion_dt	Datetime	Not Null
active_st	numeric(1, 0)	Not Null

3.2.5 Closing Price

Field Name	Data Type	Null/Not Null
closing_price_id	numeric(9, 0)	Not Null
trans_dt	Datetime	Not Null
instrument_id	Smallint	Not Null
open_price	numeric(15, 4)	Not Null
low_price	numeric(15, 4)	Not Null
high_price	numeric(15, 4)	Not Null
close_price	numeric(15, 4)	Not Null
Trade	numeric(25, 4)	Not Null

Volume	numeric(35, 4)	Not Null
per_chng	numeric(5, 2)	Not Null
Value	numeric(19, 6)	Not Null
issued_share	numeric(30, 0)	Not Null

3.2.6 Investor Account

Field Name	Data Type	Null/Not Null
investor_Code	varchar(10)	Not Null
bo_Code	varchar(20)	Not Null
Name	varchar(70)	Not Null
opening_Dt	Smalldatetime	Null
Mobile	varchar(50)	Null
Email	varchar(50)	Null
Gender	varchar(1)	Null
active_St	numeric(1, 0)	Not Null
Client_Type	varchar(3)	Null
pre_Address	varchar(200)	Null

3.2.7 News

		Null/Not
Field Name	Data Type	Null
news_id	numeric(18, 0)	Not Null
trans_dt	Datetime	Not Null
instrument_id	Smallint	Not Null
Announcement	nvarchar(MAX)	Not Null
expiry_dt	Datetime	Not Null
Summary	varchar(100)	Not Null

Chapter 4

4.1 Methodology

4.1.1 Fundamental analysis source of information:

- ➤ Annual report of the company
- ➤ Balance Sheet
- Profit Loss Account
- Company Announcement
- Competitors
- ➤ Changes in the regulation of laws that can impact the price of the stock
- News related to industry sector to which the company belongs or any economic reform.

4.1.2 Source of technical information:

➤ Dhaka stock exchange is the main source of technical data.

In my application i used waterfall model because waterfall model is a sequential design process and in which process is seen as flowing steadily downwards. I also used use case and test case approaches for this application. Using use cases I am trying to define the interactions between a user and a system to achieve the goal.

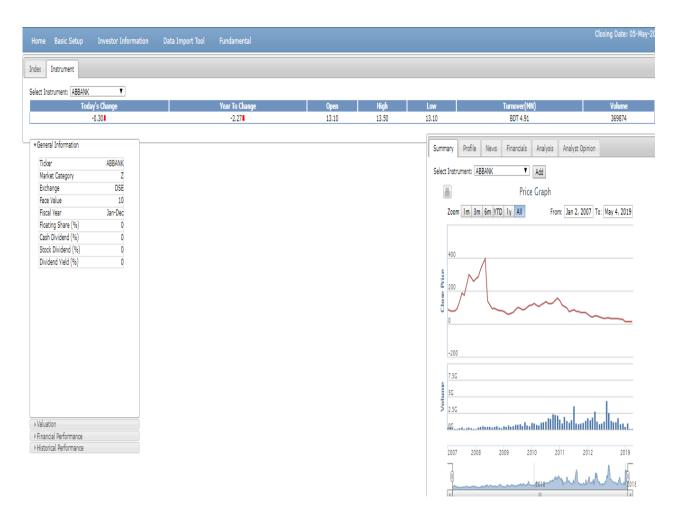
I have define project scope, set objective of the project, define functional & Non functional requirements, Environmental requirements, User classes & Characteristics, define use cases, data structure, draw use case & class diagram, draw system architecture, database design and complete the development of the project.

Chapter 5

5.1 Results

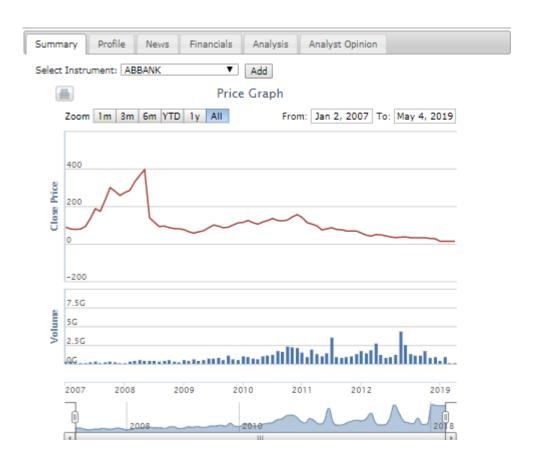
Investor can perform analysis of any company based on fundamental and market data and can compare with one company's performance to other company. Some screenshots of the application given here:

5.1.1 Performance of the Company at a Glance



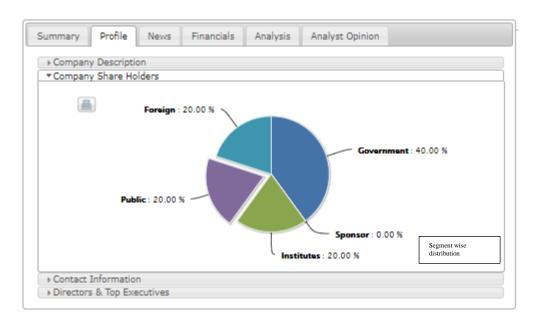
User can see the performance of any company by selecting the instrument name on the top . He/she also can see market price movement, Company profile, News of a particular company, Analysis of Balance sheet, Cash flow statement, Profit loss analysis, Analyst opinion.

5.1.2 Market Information- Price & Volume Summary



User can see price movement and volume of trade 1m, 3m, 6m, YTD, 1 y, All interval. He/She can decide buy/sell decision based on technical graph/price graph. He/She can also view graph in the following interval 1 month, 3 month, 6 month, Year to Date, 1 Year etc

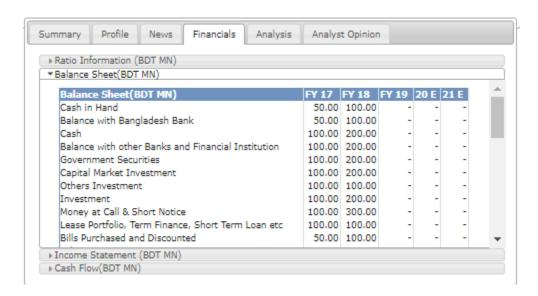
5.1.3 Shareholders Profile



User can see shareholding structure of any particular company in the following segment.

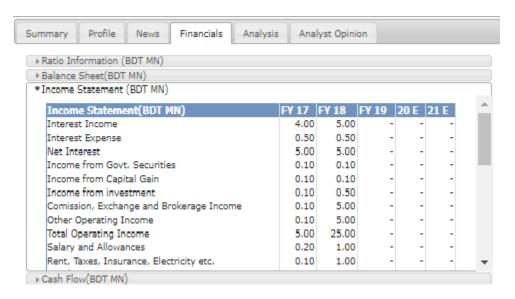
- Public
- Foreign
- Government
- Sponsor And
- Institutions

5. 1.4 Comparative Balance Sheet



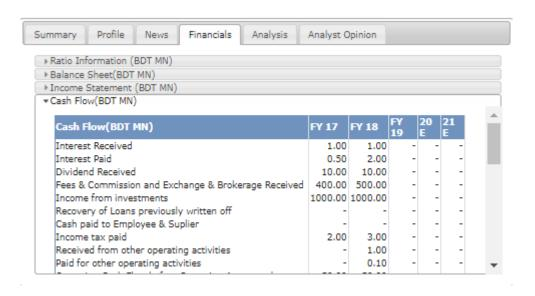
User can see comparative balance sheet and can compare year to see the company performance.

5.1.5 Comparative Income Statement



User can see comparative income statement and compare year to see the performance.

5.1.6 Comparative Cash Flow Statement

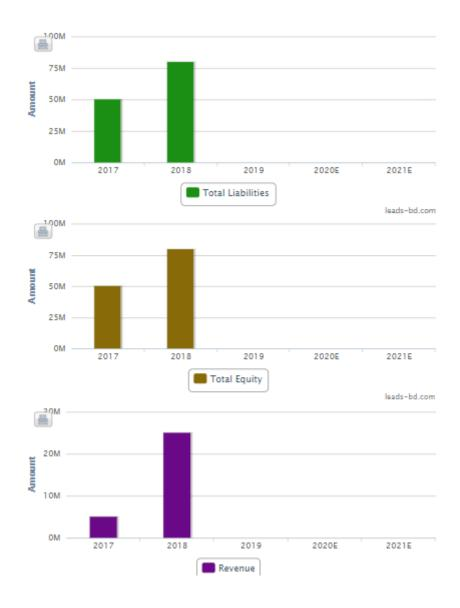


User can see comparative Cash Flow Statement and can compare year to year and see the performance.

5.1.7 Ratio Analysis

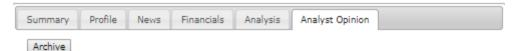


Comparative analysis of revenue, gross profit, net profit, total assets and make decision based on historical information.



Comparative analysis of Liability, Total Equity, Revenue and make decision based on historical information.

5.1.8 Analyst Opinion



Date: 03/03/2019

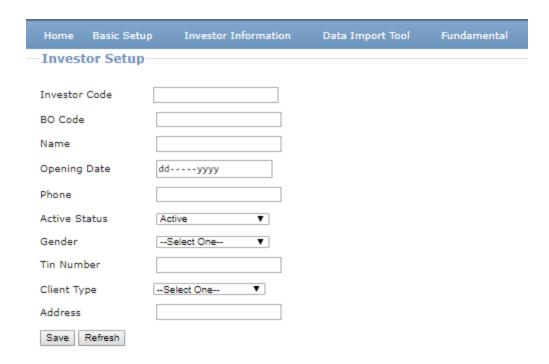
AB Bank Limited, the first private sector bank under Joint Venture with Dubai Bank Limited, UAE incorporated in Bangladesh on 31st December 1981 and started its operation with effect from April 12, 1982. As of December 31, 2006; the Authorized Capital and the Equity (Paid up Capital and Reserve) of the Bank are BDT 2700 million and BDT 3110.76 million respectively. The Sponsor-Shareholders hold 50% of the Share Capital; the General Public Shareholders hold 49.43% and the rest 0.57% Shares are held by the Government of the People's Republic of Bangladesh. However, no individual sponsor shareholder of AB Bank holds more than 10% of its total shares. During the last 26 years, AB Bank Limited has opened 71 Branches in different Business Centers of the country, one foreign Branch in Mumbai, India, two Representative Offices in London and Yangon, Myanmar respectively and also established a wholly owned Subsidiary Finance Company in Hong Kong in the name of AB International Finance Limited. ATM booth is 24 and employees are 1700. ABBL should also copy up with globalization as it had already been improved itself in post reform environment.

Primary and secondary data were collected very sincerely and efficiently. Collected data were analyzed; interpreted and essential findings were presented through appropriate research techniques. The study has identified a series of issues to incorporate and take up with the current process and procedure relating the mentioned subject After the introduction of financial sector reform and Banking Company Act 1991, changes in banking sector of the country are very remarkable.

- 1.) In today's world we consider time as money. So it needs prompt action in making disbursement and collection of payment. In ABBL introduction of Speed Cash / Western Union money transfer system of Foreign Remittance may resolve this problem. I recommend introducing of Speed Cash/ Western Union money transfer system at the earliest to expedite payment of remittance.
- 2.) ABBL has Online banking System for which they can provide customer service promptly. Acquiring Foreign Remittance depends on prompt customer

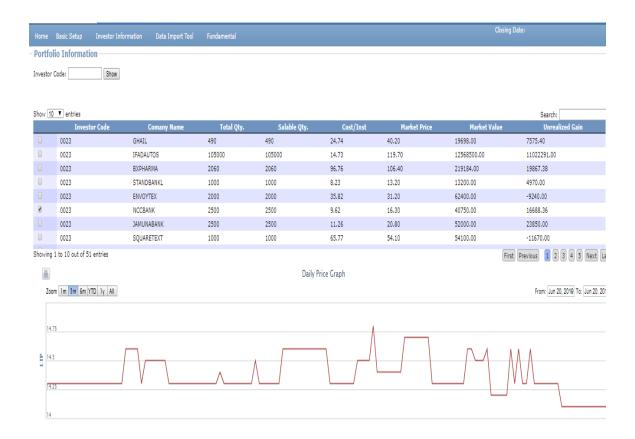
Analyst can provide opinion based on market update and fundamental information.

5.1.9 Investor Profile



Investor information will be captured through the system

5.1.10 Portfolio Analysis



Investor can see his/her stock details through the system and can compare with the current market price. Based on current market he can decide buy/sell decision.

Chapter 6

6.1 Conclusion

This is the analytical tool for the general and corporate investors who are investing their money in the stock market. Investor can perform analysis based on his or her portfolio/holdings stock and see the financial performance of any company. Also, they can compare one company to another company.

Finally, my recommendation is we can do further improvement of the system which will be predict or forecast future performance based on fundamental information & market data.

6.2 References

- https://www.bloomberg.com/asia
- https://stockbangladesh.com/
- www.stockcharts.com
- www.dsebd.org
- www.csebd.com
- www.sec.gov.bd
- Fundamental Analysis -Varsity by Zerodha
- Technical Analysis from A to Z by Stevn B. Achelis